SUBMITTAL: COSMOPOLITAN™ STAINLESS STEEL FIRE EXTINGUISHER CABINETS TRIMLESS

PAGE 1 OF 2

© 2020 Activar Construction Products Inc

The Cosmopolitan Series in Stainless Steel is a Modern, Clean Look, Fully Recessed Steel Cabinet that Stands up to Conditions in Commercial Buildings. Designed to be Installed Over Drywall, or Under Plaster for a Flush Finished Surface.

Door Construction: #4 finish stainless steel. Flush cabinet doors are attached by a continuous hinge and equipped with zinc-plated handle and roller catch.

Concealed Flange Style: Drywall bead for installation over drywall (WB style) or plaster flange with stop (PW style) with 3/4" plaster flange.

COSMOPOLITAN™ IS A TRADEMARK OF ACPG

DOWNLOAD CURRENT SUBMITTAL BEFORE ORDERING

| Tub: The tub is constructed of cold rolled steel with silver p cealed by drywall, plaster or stucco. | owder-coat finish standard. Tub includes a 1-1/4" wi | de flange to cover the wall opening, and is d | esigned to be con- |
|---|--|--|--|
| Fire-Rated Option Available: Yes - See separate Submitt | al Form. (Note FX version is designed to be installed | l between layers of drywall) | |
| STEP 1: SELECT MODEL NUMBER AND QUANTITY ON A. Determine Trim Style for Either Wallboard or STEP 2: SELECT DOOR STYLE WITH HANDLE | I CHART (refer to chart on pg 2) Plaster Walls B. Determine Tub I.D. according to Check one box below Examples on Page 2 | o size most suited for extinguisher and wall o | ppening. |
| F Full Glazing in 1-1/4" wide Frame | L22 Solid with SAF-T-LOK | | |
| G Full Glazing with SAF-T-LOK™ in 1-1/4" Frame | L24 Sold with Cylinder Lock - No Handle | | |
| D Horizontal Duo Panel | V Vertical Duo | | |
| E Horizontal Duo Panel with SAF-T-LOK | W Vertical Duo with SAF-T-LOK | | |
| S21 Solid Door | B Solid with 2" x 4" View Window & SAF-T-LO | K | |
| STEP 3: <u>SELECT DOOR GLAZING</u> (Check one bo | x below) | | |
| 10 Clear Acrylic 15 Bronze Acr | ylic 17 Clear Tempered Glass | | |
| 13 Wire Glass with Safety Film 16 Gray Acrylic | c 18 Laminated Safety Glass | Plaster Flange | Drywall Bead Flange |
| STEP 4: OPTIONAL FEATURES AT ADDED COST (SEI | LECT ANY) | | |
| Futura "Fire" Pull Mill Alum Red Whit | e Black Vertical FE Letters LDCVBFE | Black Vertical Decal LDVBFE | (CA) Commander Alarm |
| Flush Recessed Pull Handle (PRH) | Red Vertical FE Letters LDCVRFE | Red Vertical Decal LDVRFE | (BA) Brigadier Alarm |
| Polished Chrome Handle (PUCH) | White Vertical FE Letters LDCVWFE | White Vertical Decal LDVWFE | Etched or Engraved Lettering in Glass or Metal |
| Other Stainless Finish:#6#7#8 | Black Horizontal FE Letters LDCHBFE | Black Horizontal Decal LDHBFE | Attach Separate Submittal with Details |
| Stainless finishes can be viewed online | Red Horizontal FE Letters LDCHRFE | Red Horizontal Decal LDHRFE | Optional Lock for G, E, W, L22, B: |
| | White Horizontal FE Letters LDCHWFE | White Horizontal Decal LDHWFE | |
| | | | For More Iformation on Options See Website |
| ACTU (AD C | Distributor: | | Quantity: |
| ACTIVAR (| Contractor: | | Approved By: |
| CONSTRUCTION PRODUCTS GROUP INC. | Model # | | Architect: |

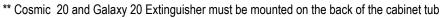
Project: HEADQUARTERS:9702 NEWTON AV S, BLOOMINGTON, MN 55431 PH: 800-554-6077 EMAIL: SALES@ACTIVARCPG.COM WWW.ACTIVARCPG.COM MANUFACTURING: BLOOMINGTON MN & COMMERCE, CA ● WAREHOUSES: FT MYERS FL, ATLANTA GA, DALLAS TX, SEATTLE WA, LANCASTER PA, FARGO ND, OMAHA NE 6/3/2020

Date:

SUBMITTAL: COSMOPOLITAN M STAINLESS STEEL FIRE EXTINGUISHER CABINETS TRIMLESS

PAGE 2 OF 2

| TRIN | | SERIES # | | Tub I.D. | | Frame O.D. | | Wall Opening | | ing | |
|--|--------|-----------------------|------------|-------------|------------|------------|-------------|--------------|-------------|------------|--|
| QTY | Model | Trim Style | A Width | B Height | C Depth | E Width | F Height | W Width | H Height | D Depth | Fits Extinguishers Listed below Link to More Information |
| TRIMLESS CABINET WITH WALLBOARD BEAD TRIM FOR INSTALLATION OVER DRYWALL Example of Part # 8134WBF10 | | | | | | | | | | | |
| | 8134WB | Trimless Drywall• | 9 | 18 | 5 1/2 | 11 1/2 | 20 1/2 | 10 | 19 | 5 5/8 | Cosmic & Galaxy 2 1/2-6 (6lb must be mounted on cabinet tub), Mercury 2 1/2- 5 |
| | 1034WB | Trimless Drywall• | 10 1/2 | 24 | 6 | 13 | 26 1/2 | 11 1/2 | 25 | 6 1/8 | Cosmic & Galaxy 2 1/2-10 Mercury 2 1/2-5 , Sentinel 5 |
| | 2034WB | Trimless Drywall● | 12 | 27 | 7 3/4 | 14 1/2 | 29 1/2 | 13 | 28 | 7 7/8 | Any Cosmic**,Galaxy**, Mercury, Saturn or Grenadier P, Sentinel 5 & 10 |
| TRIMLESS CABINET WITH RECESSED FLANGE FOR INSTALLATION OF 3/4" PLASTER OVER TRIM Example of Part # 8134PWF10 | | | | | | | | | | | |
| | 8134PW | Trimless Plaster • | 9 | 18 | 5 1/2 | 11 1/2 | 20 1/2 | 10 | 19 | 5 5/8 | Cosmic & Galaxy 2 1/2-6 (6lb must be mounted on cabinet tub), Mercury 2 1/2- 5 |
| | 1034PW | Trimless Plaster● | 10 1/2 | 24 | 6 | 13 | 26 1/2 | 11 1/2 | 25 | 6 1/8 | Cosmic & Galaxy 2 1/2-10 Mercury 2 1/2-5 , Sentinel 5 |
| | 2034PW | Trimless Plaster• | 12 | 27 | 7 3/4 | 14 1/2 | 29 1/2 | 13 | 28 | 7 7/8 | Any Cosmic**,Galaxy**, Mercury, Saturn or Grenadier P, Sentinel 5 & 10 |



• Cabinets meet 4" ADA projection requirements.



F - Full glass with pull handle G - Full glass with pull handle and Saf-T-Lok (Not Shown)



D - Horizontal duo panel with pull handle
E - Horizontal duo panel with pull handle and Saf-TLok. (Not Shown)

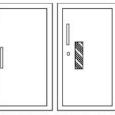
V - Vertical duo panel with pull handle and Saf-TLok. (Not Shown)



Shown)

V - Vertical duo panel with pull handle L22 - Solid with pull handle and Saf-T-Lok handle and Saf-T-Lok. (Not cylinder key lock

and no handle



B - Solid with pull

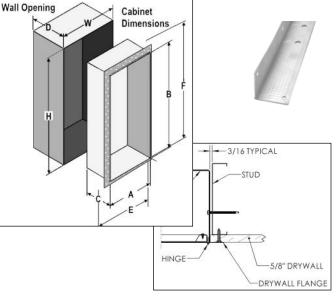
window and Saf-T

handle, view

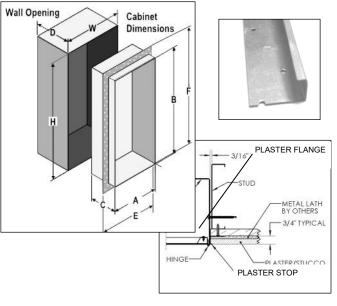
Styles with Saf-T-Lok are 3 5/8" Higher than Door Center, so Allow for that When Mounting Cabinet.

ADA Cabinet Mounting Height: Standard Pull on G, E, W, L22 and B Door

Standard Pull with No Lock or Flush Pull are Centered on Door.



TRIMLESS FLANGE FOR 5/8" DRYWALL



TRIMLESS RECESSED FLANGE FOR 3/4" PLASTER